Cabinet Double Section (IP 54)



Features & Benefits

- Double section frame structure for easy back entry
- · Constructed with rigid frames that can be fitted on a wall
- · Adjustable mounting rails in the front and rear
- Bottom cable entry with 60mm Ø cut-outs
- Front section with glass door and lock
- Back section depth 100mm; swing out



Overview

PPC's double section wall mount cabinet is suitable for applications where security and accessibility are required, and floor space is at a premium.

The double section wall mount cabinet features a rear swing out (100 mm) that mounts onto the wall. This feature allows easy back entry to the equipment that is mounted inside the cabinet. The cabinet has a lockable glass door, adjustable front profiles and cable entry measuring 60 mm in diameter located at the top and bottom. The front door and the swing out is sealed with a gasket to provide IP54 protection.

The cabinet is designed to hold multiple pieces of voice/data equipment comfortably. PPC's double section wall-mounted electronic enclosures are designed to hold 19" rack mounted equipment.

Applications

- LAN & WAN Networking
- Telecommunications
- Network Wiring Closets
- Audio / Video System
- Security System

Standards

- IEC 60297-3
- EIA-310-E
- DIN 41494-1,7
- IEC 60529 (IP 54)

Technical Data

Mechanical Data

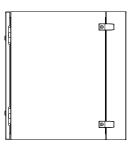
Specification	Values
Dimensions (W x D x H)	See technical drawing
Material	Cold rolled steel construction Cabinet Body: 1.2 mm Door: 1.2 mm 19" Mounting Profile: 1.2 mm 19" Mounting Support Angles:1.2 mm Other elements - 1.0 mm Front Door - Tempered glass, 5.0 mm
Loading Capacity	60 KG
Finish	RAL 7032, Grey, fine texture finish

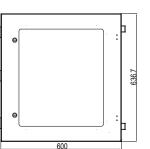
This product may be protected by one or more patents • For further information, please visit: www.ppc-online.com/patents

Cabinet Double Section (IP 54)

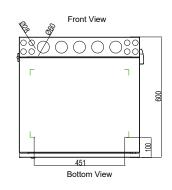


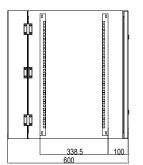
Technical Drawing



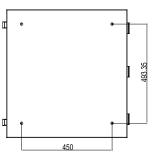


Right Side View





Left Side View



Left Side View

Ordering Information

Part Number	Description
CABWDP060606y	Wall Mount Cabinets, Dual Section 6U, IP 54, 600(W) x 500 +100 (D)
CABWDP090606y	Wall Mount Cabinets, Dual Section 9U, IP 54, 600(W) x 500 +100 (D)
CABWDP120606y	Wall Mount Cabinets, Dual Section 12U, IP 54, 600(W) x 500 +100 (D)
CABWDP150606y	Wall Mount Cabinets, Dual Section 15U, IP 54, 600(W) x 500 +100 (D)
CABWDP180606y	Wall Mount Cabinets, Dual Section 18U, IP 54, 600(W) x 500 +100 (D)

y: 7032 - RAL 7032 7035 - RAL 7035

Accessories

Part Number	Description
CABACCS351Uy	1U Cantilever shelf, 44.5 (H) x 483(W) x 350(D)
CABACCS352Uy	2U Cantilever shelf, 88.9 (H) x 483(W) x 350(D)

y: 7032 - RAL 7032 7035 - RAL 7035

This product may be protected by one or more patents • For further information, please visit: www.ppc-online.com/patents